Mix Match Ruift

A Fort Worth Fabric Studio Pattern Designed by: Melanie Call





Finished size 48.5" X 60.5"

Read all instructions prior to starting. Seam allowances are  $\frac{1}{4}$ ". WOF = Width of fabric

### Supplies:

Blocks - (10) 1/3 yard fabric cuts Binding - ½ yard Backing - 3.25 yards \*Fabric: So Ruby by Carina Gardner for Riley Blake Designs

# **Cutting Instructions:**

#### Blocks:

From each 1/3 yard fabric: Cut (1) strip 6.5" × WOF and sub-cut into (4) 6.5" × 8.5" rectangles. Label (A). Cut (1) strip 4.5" × WOF and sub-cut into (6) 4.5" × 4.5" squares. Label (B). **Total required for quilt:** (40) 6.5" × 8.5" rectangles (A) and (60) 4.5" × 4.5" squares (B)

### Binding:

Cut (6) strips 2.5" x WOF.

## Block Assembly Instructions:

1. Sew together (2) 6.5"  $\times$  8.5" Rectangles A. Sew along 8.5" edge. A2 block measures 8.5"  $\times$  12.5".

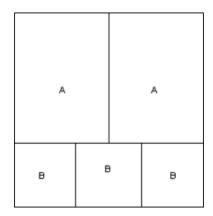
Make a total of (20) A2 Blocks.



2. Sew together (3) Square B pieces. B3 block measures 4.5" × 12.5". Make a total (20) B3 Blocks.


в в	
-----	--

3. Sew together (1) A2 block and (1) B3 Block. Unfinished Block measures  $12.5" \times 12.5"$ . Make a total of 20 Blocks.

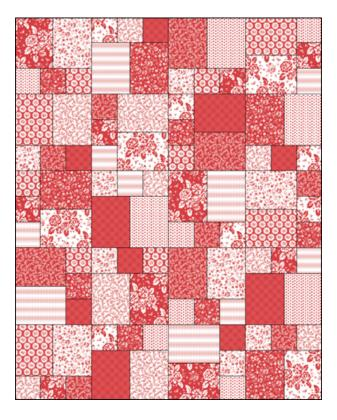




4. Join 4 blocks together to form one row. Each row measures 12.5" × 48.5". Repeat until you have sewn 5 rows. Rotate blocks randomly into desired position.



5. Sew together all 5 rows to complete quilt top. Mix Match Quilt finishes at 48.5"x 60.5".



## Quilt Finishing:

Baste, Quilt, and Bind with preferred method.

Be sure to tag @FWFabricStudio and @mellierc when you sew your Mix Match quilt! #MixMatchQuilt #sewingwithfwfabricstudio #abitofscrapstuffpattern